# **Neurological Instruments**

## Neurological Hammers and Tuning Forks Instructions for Use

## A Special Thank You...

Thank you for choosing an ADC® **Neurological Instrument**. We're proud of the care and quality that goes into the manufacture of each and every product that bears our name. Only the finest materials are used to assure you of a timeless instrument designed for optimum performance. The following instructions and general information will help you enjoy your ADC product.

Sincerely, American Diagnostic Corporation

#### **Device Description and Intended Use:**

ADC neurological percussion hammers are used by healthcare practitioners as part of a physical examination. They can test deep tendon reflexes and help detect abnormalities in the central or peripheral nervous system.

ADC tuning forks are used by healthcare practitioners to conduct auditory and neurological testing, including the Rinne and Weber tests. They can be used to identify underlying medical conditions.

#### **Contraindications:**

Neurological instruments should not be used on damaged or injured locations of a patient's body where the use of such a device may cause greater harm or injury.

#### **Symbol Definitions**

The following symbols are associated with your instrument.

Symbol	Definition
<u>^</u>	Important caution
Nation (	Not made with natural rubber latex
	Phthalate free
Πi	Consult instructions for use
	Manufacturer
~	Date of Manufacture
LOT	Batch Code

Symbol	Definition
MD	Medical Device compliant with Regulation (EU) 2017/745
UDI	Unique Device Identifier
	Non-Sterile
<b>®</b>	Do not use if package is damaged
1	Importer
	Distributor

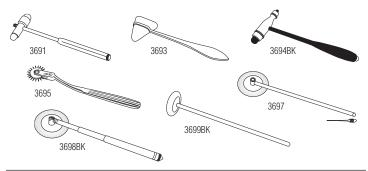
## Warnings and Cautions: $\Lambda$

- WARNING: Neurological hammers may contain sharp points or components. Do not leave this device unattended around children.
- **CAUTION:** Some neurological hammers may have pointed tips that can cause serious injuries if used improperly. Care should be taken when handling these devices.
- ⚠ CAUTION: No form of sterilization has been validated for this device. Do not autoclave this device or expose it to extreme environmental conditions as damage to the device may result.

#### **Operation (For all Neurological Hammers):**

The Taylor Hammer (3693) is typically held at the end and then swung in an arc-like motion onto the tendon. The Queen Square (3699BK) and Babinski Hammers (3697, 3698BK) are usually held perpendicular to the tendon and passively swung onto the tendon with the assistance of gravity. The Jendrassik maneuver can also be used to accentuate reflexes. The large head of the Tromner Hammer (3694BK) is designed for use on the large tendons of the extensor surfaces, and the smaller head is used for percussion of flexor tendons. The Wartenberg Pinwheel (3695) is designed to test nerve sensitivity as it rolls systematically across the skin.

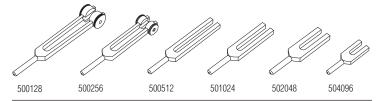
Select models (Buck Hammer - 3691, Tromner Hammer - 3694BK, and Babinski Hammer - 3697) have concealed needles and/or brushes for additional reflex and neurological testing. To use these components, unscrew the base of the hammer's handle. For Buck Hammers, the concealed needle can be accessed by unscrewing the top of the device and pulling the needle free.



#### Operation (For all Tuning Forks):

To operate your tuning fork, hold it as close as possible to the end. For best results, strike the tuning fork gently against a hard surface near where the forks start. It is not necessary to strike the object very hard and care should be taken not to strike an object that can be easily damaged, such as a glass table ton

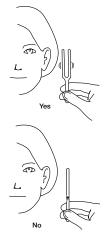
Alternately, the tuning fork may be activated by 'snapping' the tips of the forks. Place your thumb and index finger on the outside of each fork and then slide your fingers off the tip of each fork while moving them towards each other, as if you were snapping. The motion will set the two forks vibrating.



### Helpful Tips when Holding the Tuning Fork:

- · Keep your wrist relaxed and flexible.
- Keep your fingers firm, but don't press hard against the stem of the tuning fork.
- Your elbow should be bent and relaxed, and your arm should not be tense.
- Ensure that you are holding the tuning fork as close to the end as possible.
- Avoid touching the tines of the tuning fork during use.
- · Avoid grasping the tuning fork tightly.
- Avoid having your arm in a stiff or locked position.
- Avoid activating the tuning fork by hitting it against your hand.

When using a tuning fork to examine a patient, the device should be held in such a way that it is in the same orientation as the patient. The tines of the tuning fork will give off more vibrations that the patient can hear when oriented like this. See the image at right for more details.



#### **Cleaning and Disinfection:**

Your neurological instrument may be cleaned with a soft cloth or cotton swab. A low-level disinfectant comprised of 70% isopropyl alcohol may be used as necessary during the cleaning process. Chemical cleaners, excessive heat, cold, or oils may damage the instrument and reduce its lifespan.

This device may not be sterilized or autoclaved.

**Important Note:** Excessive cleaning solutions may leave a residue on the device that can impact the sound quality of tuning forks. These devices must be thoroughly cleaned and dried prior to use.

## LIMITED WARRANTY:

ADC warrants its products against defects in materials and workmanship under normal use and service as follows:

- 1. Warranty service extends to the original retail purchaser only and commences with the date of delivery.
- 2. Your ADC Neurological Instrument is warranted for one year from date of purchase (all parts).

What Is Covered: Replacement of parts, and labor.

What Is Not Covered: Transportation charges to ADC. Damages caused by abuse, misuse, accident, or negligence. Incidental, special, or consequential damages. Some states do not allow the exclusion or limitation of incidental, special, or consequential damages, so this limitation may not apply to you.

**To Obtain Warranty Service:** Send item(s) postage paid to ADC, Attn: Repair Dept., 55 Commerce Dr., Hauppauge, NY 11788. Please include your name and address, phone no., proof of purchase, and a brief note explaining the problem.

**Implied Warranty:** Any implied warranty shall be limited in duration to the terms of this warranty and in no case beyond the original selling price (except where prohibited by law). This warranty gives you specific legal rights and you may have other rights which vary from state to state.

#### For Australian Consumers

Our goods come with guarantees that cannot be excluded under the Australian Consumer Law. You are entitled to a replacement or refund for a major failure and compensation for any other reasonable foreseeable loss or damage. You are also entitled to have the goods repaired or replaced if the goods fail to be of acceptable quality and the failure does not amount to a major failure.



ADC®
55 Commerce Drive
Hauppauge, NY 11788
U.S.A.

Inspected in the U.S.A. Neuro Hammers made in China Tuning Forks made in U.S.A. tel: 631-273-9600 toll free: 1-800-232-2670

fax: 631-273-9659 www.adctoday.com

